



(936) 598-2941 • Fax (936) 598-2615 www.centertexas.org

#### **AGENDA**

The Center City Council will meet in Regular Session on Monday, June 25, 2018 at 5:00 p.m. in Council Room at Center City Hall. The following items are on the agenda for appropriate action:

- I. Welcome Guests and Visitors.
- II. Approval of Minutes of the Regular Meeting on June 11, 2018.
- III. Discuss Consider and Action on the Following:
  - A. Resolution 2018-08 Budget Calendar for 2019.
  - B. Authorize Group Health Insurance Employee Benefit Plan for 2019.
  - C. Approve Shelby County Appraisal District Budget for 2019.
  - D. Approve Street Closure Request for East Texas Poultry Festival.
    - Closure of Nacogdoches, Austin, San Augustine and Shelbyville Streets for Doo Dah Parade on September 26, 2018.
    - Designate Closure of East Side of Inner Square for East Texas Poultry Festival Chicken Cooking Contest on September 26, 2018.
    - 3. Resolution 2018-09 Execute Agreement with TXDoT for Partial Closure of Shelbyville Street on October 6, 2018.

E.

- IV. Items of Interest from Council and City Manager and Citizens No Action Items.
- V. Executive Session

Consider entering executive session for legal consultation with the City Attorney and discussion of pending litigation, personnel matters and land acquisition with possible action related thereto upon reconvening in open session in accordance with Government Code Section 551.071, 551.072 and 551.074

VI. Adjournment.

#### **MEMORANDUM**

TO: Mayor and City Council

FR: Chad D. Nehring, City Manager

Date: June 19, 2018

RE: Agenda Comments for Regular Meeting of June 25, 2018

#### **REGULAR MEETING AGENDA:**

III.A. Resolution 2018-8 Adopting the Budget Calendar for FY19
This is the annual calendar adopted to establish timelines for workshops, establish necessary meeting dates and dates for required notices. Other than the dates for the notices and final adopting meetings, this is a guide for this year's budget development and adoption.

III.B. Authorize Group Health Insurance Employee Benefit Plan for FY19

Each Summer we receive the review and rerate of the employee benefit plan for health insurance. Our incumbent provider is TML MultiState which provides health and life coverage for municipal employees through an intergovernmental pool of local government organizations. TML-Multistate has provided group coverage for Center's employees as well as optional dependent coverage paid for by the employee for almost thirty years. Unlike recent years, this year's rate is provided at a 5% increase, which is the average for entities participating in the pool for this year. After a substantial review of claims history, rate structure and group options last year, this year's proposal is much more reasonable. Staff recommends approval.

HH.C. Approve Shelby County Appraisal District Budget for FY19 As is required, all participating jurisdictions are provided the proposed budget for the SCAD prior to its adoption for the opportunity to approve, disapprove or offer comments. Recent issues with tax rolls and assessments regarding specific accounts have been resolved. No action is required but unless there are objections.

- III.D. Approve Street Closure Requests for East Texas Poultry Festival
  - Temporary Closure of Downtown Square for Doo-Dah Parade Sept 26
     This is the traditional closure for the parade and authorizes staff to submit this request to TXDoT. Since it is only temporary/partial closure for this event, TXDoT reviews and approves with a letter request and City accepting responsibility for the traffic control by law enforcement personnel.
  - 2. Closure of Inside (Parking area) of Square for ETPF Activities Sept 26 This has become the annual request to close the inside of the square for post-parade activities. Staff sees no issues.
  - 3. Resolution 2018-9 Authorizing Agreement with TXDoT for Closure of 100 block of Shelbyville St Oct 6
    This item is required since the closure is for an extended period of time and TXDoT requires official action of the Council as well as the City assuming both responsibility for traffic control and signage as well as accepting legal liability during this period. Upon action, staff can submit the required forms, insurance and notices to TXDoT for review.

#### Items of Interest:

Dixie Youth Baseball Regional World Series

As this has so many additional impacts and attention, I will likely leave it as an item for potential discussion until July. Download

. . . -

### MINUTES OF THE CITY OF CENTER CITY COUNCIL MEETING REGULAR MEETING June 11, 2018

The Center City Council met in a regular session on Monday, June 11, 2018 at 5:15 p.m. in the Council Chambers at Center City Hall. The meeting was open to the public. Notices were properly posted of the date, place and hour and the news media was notified. The following members were present:

David Chadwick - Mayor Absent

Leigh Porterfield - Mayor Pro Tem
Joyce Johnson - Council Member
Howell Howard - Council Member
Jerry Lathan - Council Member
Terry Scull - Council Member
Randy Collard - Council Member

Chad Nehring - City Manager
Barbara Boyd - City Secretary
Jim Payne - City Attorney

Guests signed the register.

Item I. Mayor Pro Tem Leigh Porterfield opened the meeting and welcomed the visitors.

Item II. Approval of Minutes of the Workshop and Regular Meeting on May 14, 2018.

Council Member Randy Collard made a motion to approve the minutes. Council Member Howell Howard seconded the motion. All voted in favor.

## Item III. Consider Discussion and Possible Action on the following:

- A. Approve Hotel/Motel Fund Budget Amendment. City Manager, Chad Nehring stated two requests have been made for funding through the hotel/motel fund. Mr. Nehring stated the Hotel Motel Advisory Board met and has recommended funding allocations for both a historic renovation request by the County Historical Commission and replacement of some light pole banners. Mr. Nehring stated the need to increase the expenditure budget and that funds will be available due to unanticipated revenue increases to sufficiently offset these two items at the recommended levels. Council Member Howell Howard made a motion to approve the Hotel Motel Fund Budget Amendment. Council Member Joyce Johnson seconded the motion. All voted in favor.
- B. Approve Extension of Lawn Service Agreement. City Manager, Chad Nehring stated the lawn service/mowing contract was originally bid and awarded with up to three two-year extension terms, provided unit prices were not changed. Mr. Nehring stated all department heads have agreed to the extension this year. Council Member Howell Howard made a motion to approve the Extension of the Lawn Service Agreement. Council member Jerry Lathan seconded the motion. All voted in favor.
- C. Award Bid on Tax Foreclosed Property 1203 Bolton Street, SCAP Prop ID 20633. City Manager, Chad Nehring stated the County has forwarded this offer for a property on the struck-off list due to tax delinquency and lack of purchase at tax sale. Council Member Terry Scull made a motion to Award the Bid on the Tax Foreclosed Property

at 1203 Bolton Street. Council Member Jerry Lathan seconded the motion. All voted in favor.

- D. Approve Street Closure and Route for 2018 What A Melon Crawl 5K. City Manager, Chad Nehring stated the request is the same route used the last couple of years that does not require the detour or closure of TXDoT roadways and this route provides a much safer environment for participants. Council member Howell Howard made a motion to approve the Street Closure and Route for the 2018 What A Melon Crawl 5K. Council Member Jerry Lathan seconded the motion. All voted in favor.
- E. Approve Dedicate Use of Square Shelby County Cancer Fund Fundraiser. City Manager, Chad Nehring stated this is for a community garage/trunk sale and is a charitable fundraiser which wants to use one side of the square for the event. Council Member Terry Scull made a motion to approve the Dedicated Use of the Square for the Shelby County Cancer Fund Fundraiser. Council Member Howell Howard seconded the motion. All voted in favor.

#### F. Appointments:

- 1. <u>Planning & Zoning</u> City Manager, Chad Nehring stated All current members have agreed to continue serving and remain eligible.
- 2. Zoning Board of Adjustments City Manager, Chad Nehring stated Casey Williams has moved outside of town, so has become ineligible to continue serving on this Board, but others have agreed to continue.

Council Member Terry Scull made a motion to reappoint all members to the boards with the exception of Mr. Williams and to move the first alternate, Andi Foster to replace Mr. Williams. Council Member Howell Howard seconded the motion. All voted in favor.

# Item IV. Items of Interest from Council and City Manager, and Citizens - No Action Items.

1. Rodrick Gardner addressed the Council regarding the Father's Day event he is holding at Perry Samson Park on June 17<sup>th</sup>.

#### Item V. Executive Session.

Consider entering executive session for legal consultation with the City Attorney and discussion of pending litigation, personnel matters and land acquisition with possible action related thereto upon reconvening in open session in accordance with Local Government Code Section 551.071, 551.072 and 551.074.3.

Item VI. Adjournment. Mayor David Chadwick adjourned the meeting at 5:59 pm.

	David Chadwick, Mayor
Attest:	

#### **RESOLUTION 2018-8**

A RESOLUTION OF THE CITY OF CENTER, ADOPTING THE BUDGET CALENDAR FOR THE FY 2019 PROPOSED BUDGET AND CALLING TWO PUBLIC HEARINGS FOR THE TAX RATE AND ONE PUBLIC HEARING FOR THE PROPOSED BUDGET.

**WHEREAS,** the City of Center annually adopts its' operating budget and sets the property tax rate; and

WHEREAS, the Texas Local Government Code requires that the City Council call public hearings in conjunction with this process; and

# NOW, THEREFORE, BE IT RESOLVED BY THE CITY COUNCIL OF THE CITY OF CENTER, TEXAS, that:

- 1. The Center City Council call public hearings on the proposed tax rate on August 27 and September 10, 2017, at the regular City Council meetings.
- 2. The Center City Council call a public hearing on the FY 2019 proposed budget on September 10, 2017, at the regular City Council meeting.
- 3. The Center City Council adopts the FY 2018 proposed budget calendar (Exhibit A).
- 4. The Center City Council will also adopt the FY 2019 proposed budget and set the tax rate at their regular meeting on September 24, 2018.

PASSED and APPROVED on the 25th day of June, 2018.

	David Chadwick, Mayor
ATTEST:	
Barbara Boyd, City Secretary	

# **EXHIBIT A**

#### FY 2019 PROPOSED BUDGET AND TAX RATE ADOPTION CALENDAR

Date	Budget Development	Meeting Wothces	Council Workshops	Council Public Hearings	Published Notices	Council Action; Property Tax Rate and Sudget Adoption
4/23/2016	Staff beings development of mid-year estimates					
4/25/2018	Department heads are provided budget worksheets				•	· ·
4/30/2018	Staff beings development of revenue projections					
5/14/2015			Council Workshop - Financial Forecast			
5/21/2018	Departmental budget requests are returned					
5/28/2018	City Council is provided FY 2019	,				Council adopts FY 2019 Proposed Budget calendar
	Proposed Budget Calendar		Council Workshop - CIP			including calling the public hearings
Week of July 23	Hotel/Motel Advisory Committee, 4A EDV		SHOULD GET CERTIFIED TAX RO CALCULATION			
through 27	and recommend an First draft of FY 2019 Proposed Budget		CAECGEATA	JNS		
7/20/2018	is complete	and egenda		,		
	Council is provided a draft of the FY 2019 Proposed Budget		Council Workshop - FY 2018 First Draft Budgel			
	Revenue and expenditure budgets are finalized					
8/10/2018		Post notice of August 13 meeting and agenda			Get the "Notice of 2019 Tax Year Proposed Property Tax Rate for Center" to the L&C and website	
B/13/2014			Council Workshop - Budgel			Council votes to consider a rate higher than the effective tax rate
	File the FY 2019 Proposed Budget with the City Secretary					
8/17/2018					"Notice of 2018 Tax Year Proposed Property Tax Rate for Center" published in the L&C	
8/24/2018					Get the FY 2019 Budget Public Hearing Notice to the L&C and website	
8/24/2018		Post notice of August 27 meeting and agenda				
8/27/2018			Council Workshop - Overall Budget	First Public Hearing on 2019 Tax Rate		
8/31/2018					Publish notice of FY 2019 Proposed Budget Public Hearing	
9/7/2018		Post notice of September 10 meeting and agenda				
9/10/2018		Present FY 2019 Budget Book		Second Public Hearing on FY 2019 Tax Rate Public Hearing on 2019 Proposed Budget		
		Post notice of September 24	to Council	- Sador		·
9/21/2018		meeting and agenda		<u> </u>		In
						Council votes to adopt FY 2019 Proposed Budget
9/24/2018						Council votes to create higher revenue from taxes in 2018
			•			Council votes to adopt 2019 tax rate

Council Public Hearings - 3
2 on the tax rate
1 on the FY 2019 budget
2 on the tex rate
1 for the tex rate
1 for the budget
3 July 9
1 for the budget
4 for the budget
4 for the budget
5 August 13
4 August 27
5 September 10
5 September 24



# TML MultiState Intergovernmental Employee Benefits Pool Rerate Notice and Benefit Verification Form

#### Center

**Original** 

Plan Year 2018-2019 (12 Months)

Rates are subject to change if there is any legislation passed during the plan year affecting benefits. Supplemental benefits cannot be accessed without accessing the TML MultiState IEBP Medical Benefit Plan

					Medical						
Employer Group Medical P	lan										
Plan	Benefit Percent	In Net Ded	Out Net Ded	In Net OOP	Office Visit	XRay & Lab in OV	Rates	Current	New	Employee Subsidy	195% of Employee
P75-10-50-Mac A Choice	70/50	\$100	\$350	\$5000	N/A	No	Employee: Spouse: Child(ren): Family:	\$592.62 \$889.22 \$467.02 \$958.38	\$622.26 \$933.68 \$490.38 \$1,006.30	\$622.26 \$933.68 \$490.38 \$1,006.30	\$1,213.40 \$1,820.68 \$956.22
					Dental Plan						
No Dental Coverage											
					Vision Plan						
No Vision Coverage											
			Ca	lendar Ye	ear Pre-65 Ret	iree Medica	ıl				
Pre Sixty-five Pool Metal Retirees at 195% of Activ		ns									
			Ca	lendar Ye	ear Pre-65 Re	tiree Dental					
No Pre-65 Retiree Dental	Coverage										
			Ca	lendar Ye	ear Pre-65 Ref	iree Vision					
No Pre-65 Retiree Vision	Coverage										
					LTD						

No STD Coverage

No LTD Coverage

STD

### Basic Life and AD&D: Plan 13 (\$50,000 City Manager/Chief Financial Officer, \$20,000 EE )

Current Rate

New Rate

Life:

\$0.300

\$0.300

AD&D:

\$0.035

\$0.035

#### Dependent Life: Plan 3 (\$10,000/\$2,000)

Current Rate

New Rate

\$2.76 per

\$2.76 per

dependent unit

dependent unit

#### Voluntary AD&D

No Voluntary AD&D Coverage

#### Additional Employee Life and AD&D

Age of Employee	Current Rate per \$1000	New Rate per \$1000
Under 30	0.061	0.061
30 - 34	0.069	0.069
35 - 39	0.100	0.100
40 - 44	0.130	0.130
45 - 49	0.198	0.198
50 - 54	0.332	0.332
55 - 59	0.595	0.595
60 - 64	0.913	0.913
65 - 69	1.513	1.513
70 and over	2.431	2.431

#### Basic & Additional Retiree Life

No Basic & Additional Retiree Life Coverage

#### Continuation of Coverage (COC)

Yes

#### **Benefit Waiting Period**

Medical:

90 days after date of hire

Life:

90 days after date of hire

#### **Medical Network**

Choice Plus

#### Flex, HRA, HSA & RRA

Flex Admin	HRA Admin	HSA Admin	RRA Admin	
Yes	No	No	No	
Select one of the following o	ptions for Flex:	Select one or all of the following option	s for HRA, HSA & RRA:	
Debit Card Flex (\$3.70	per participant per month)	HRA (\$3.70 per participant per	month - debit card only	
Paper Flex (\$5 per par	ticipant per month)	Qualified HSA (\$3.70 per partic	ipant per month - debit card only	
		RRA (\$3.70 per participant per	month - debit card only	
If employer accesses Debit Ca	rd Flex and/or HRA, HSA or RRA	A, only one charge of \$3.70 per participant per	month will be incurred.	

#### **Medication Therapy Management Program**

MAC A Plan: If a brand name drug is dispensed and a generic alternate drug exists, the Covered Individual pays the difference between the brand name and generic price in addition to the appropriate copayment for the brand name. The cost difference between the brand name and generic price does not apply to any individual deductibles or out of pocket amounts. The MAC differential applies to all prescriptions purchased through this program when a generic alternate is available. Consumer Centered Plans and MTMP SELECT PLAN are MAC A Plans Only

MAC C Plan: If a brand name drug is dispensed and a generic alternate drug exists, the Covered Individual pays the appropriate brand copay.

Lessor of Benefit: Through the OptumRx network contract, the covered individual's out of pocket expense is managed by the pharmacy network agreement that the covered individual will receive the most advantageous pricing. This would be determined by the lessor of pharmacy contracts, Usual & Customary cost (U&C), copayments or the discounted cost the covered individual would be charged. Due to the lessor of Benefit the OptumRx Reportal will be an important price transparence resource to ensure covered individual is purchasing the prescription from the most cost effective pharmacy.

#### Employers will have the choice to access one of the two Medication Therapy Management Plans:

- SELECT MTMP PLAN: (MAC A Plan Only): Premium Formulary and Cost Share Medications Excluded
- CHOICE MTMP PLAN: Select Formulary and 1-30 days \$150.00/ 31-60 days \$300.00/ 61-90 days \$450.00 Cost Share Copay out of pocket expense

#### Covered Individual Copayments/Financial Responsibility

Preferred Retail Pharmacies*						
Tier	Benefit	1 - 30 Days Supply	31 - 60 Days Supply	61 - 90 Days Supply		
	Generic medications	\$5	\$10	\$15		
	Preferred branded medications	\$38	\$76	\$114		
	Non-Preferred branded medications	\$60	\$120	\$180		

<sup>\*</sup> The OptumRx Preferred Network of Pharmacies includes HEB and Walmart (not Sam's Club)

	National/Broad Network Retail Pharmacies						
Tier	Benefit	1 - 30 Days Supply	31 - 60 Days Supply**	61 - 90 Days Supply*			
	Generic medications	\$10	\$20	\$30			
	Preferred branded medications	\$43	\$86	\$129			
	Non-Preferred branded medications	\$65	\$130	\$195			

<sup>\*</sup> Available at participating OptumRx Retail-90 pharmacies. To determine if your pharmacy is a Retail-90 pharmacy, you may call OptumRx' Member Customer Service at (888) 543-1369.

	Value Based Benefits for Chronic Conditions (Diabetes, Hypertension & High Cholesterol)*						
Tier	Benefit	1 - 30 Days Supply**	31 - 60 Days Supply	61 - 90 Days Supply			
	Generic medications	\$0	\$5	\$10			
	Preferred branded medications	\$38	\$76	\$114			
	Non-Preferred branded medications	\$60	\$120	\$180			

<sup>\*</sup> Available at participating OptumRx Retail-90 pharmacies. To determine if your pharmacy is a Retail-90 pharmacy, you may call OptumRx' Member Customer Service at (888) 543-1369.

<sup>\*\*</sup> Value Based Benefit Copays are applicable at the preferred, national/broad network.

	Mai	I Service
Tier	Benefit	Up to 90 Days Supply
	Generic medications	\$15
	Preferred branded medications	\$114
	Non-Preferred branded medications	\$180

Take advantage of home delivery by online registration: Visit optumrx.com/myCatamaranRx: register and follow the simple step-by-step instructions. You can manage your medication online, including filing new prescriptions and transferring other prescriptions to home delivery. You can also set up text message reminders to help manage your medication schedule. Be sure to have your IEBP medical plan ID card and medication bottles on hand to have the required information.

	Retail/Mail Order Cost Share Medications*						
Tier	Benefit	1 - 30 Days Supply	31 - 60 Days Supply	61 - 90 Days Supply			
	Branded or generic Cost Share medications (regardless of pharmacy or pharmacy network)	\$150	\$300	\$450			

<sup>\*</sup> Cost Share medications are certain branded and generic medications for which there are lower cost therapeutic alternative medications. These therapeutic alternatives should provide equal or similar medication therapy for a covered individual when properly dosed. Cost share medications are identified in the Cost Share Copay Drugs section of this guide.

	BriovaRx Specialty Pharmacy						
Tier	Benefit	1 - 30 Days Supply	31 - 60 Days Supply**	61 - 90 Days Supply**			
	Specialty medications*	\$100	N/A	N/A			
	Biosimilar and generic specialty medications	\$75	N/A	N/A			

<sup>\*</sup> Specialty medications are typically medications requiring special storage, handling, administration and patient monitoring; or is taken for complex or rare patient conditions. Some specialty medications are sometimes biotechnology medications

<sup>\*\*</sup> Specialty medications are limited to no more than a 30-day supply of the medication per prescription fill.

Affordable Care Act Benefits*							
Benefit	1 - 30 Days Supply	31 - 60 Days Supply	61 - 90 Days Supply*				
Smoking cessation medications - Nicorette Gum, Nicotine Replacement Lozenge, Nicotine Replacement Patch, Nicotrol Inhaler, Nicotrol Nasal Spray. Quantity limits apply (six month's supply per plan year).	\$0	\$0	N/A				
Preventative statin medications – Includes low to mid-strength statin medications, atorvastatin, lovastatin, and simvastatin. Lovastatin covered without a prior authorization.	\$0	N/A	N/A				
Other preventative medications – aspirin (men aged 45-79, women aged 55-79); folic acid (women of childbearing age); fluoride tablets and solution (for children aged zero to five years old – toothpastes and rinses do not qualify); chemoprevention supplements, iron deficiency supplements; vitamin D (65 years and over); and bowel preparation medications OTC (Bisacodyl EC Tab, magnesium citrate solution, polyethylene glycol 3350).	\$0	N/A	N/A				

Over the counter medications covered with this benefit require a prescription from your provider.

#### Monthly Employer Subsidy or Defined Contribution Amounts

Due to the employer customization regarding defined contribution amount for employees, part-time employees that meet the definition of an active employee (an Employee who works at least twenty (20) hours per week or is accessing vacation, sick or paid/unpaid Family Medical Leave Act of 1993 (FMLA) and is receiving the same benefits as all other employees) and/or dependents, TML MultiState Intergovernmental Employee Benefits Pool requests the below information to ensure accurate information is maintained in the enrollment, eligibility and billing adjudication system.

#### **Employer Funded Defined Contribution**

#### Dependent Additional Employer Subsidy or Defined Contribution

Employee			Spouse Child				<u>Family</u>					
Active Employees  Employer Subsidy  Employer Defined Contribution	Amount \$\$	% of F	tate %	Amount \$\$	% of	Rate %	Amoun:	t % of I	Rate %	Amount \$	% of R	ate %
Retirees	\$	_ or	%	\$	_ or	%	\$	or	%	\$	_ or	%

## Additional Employer Funding for HRA, FSA or HSA (Example criteria: 100% participation in Employer Fair; Receipt of Healthy Initiative Payment)

HRA	\$ Criteria:	
Employer Contribution to FSA	\$ Criteria:	
Employer Contribution to HSA	\$ Criteria:	

NOTE: If you have funding requirements that cannot be specified in the above form, please contact your Billing & Eligibility Representative.

	2019	2018*	2017
Limitation on deductions for an individual with self-only coverage under a qualified high deductible health plan (HDHP)	\$3,500	\$3,450	\$3,400
Limitation on deductions for an individual with family coverage under an HDHP	\$7,000	\$6,900	\$6,750
Annual deductible for self-only coverage that is not less than	\$1,350	\$1,350	\$1,300
Annual deductible for family coverage that is not less than	\$2,700	\$2,700	\$2,600
Qualified High Deductible/H.S.A. Health Plan MOOP amount/Annual out of pocket expenses (deductibles, copayments, and other amounts, but not premiums) for <b>self-only</b> coverage	\$6,750	Do not exceed \$6,650	Do not exceed \$6,550
Qualified High Deductible/H.S.A. Health Plan MOOP amount/Annual out of pocket expenses (deductibles, copayments, and other amounts, but not premiums) for <b>family</b> coverage	\$13,500	Do not exceed \$13,300	Do not exceed \$13,100
The PPO MOOP amount	Individual: \$7,900 Family: \$15,800	Individual: \$7,350 Family: \$14,700	Individual: \$7,150 Family: \$14,300

<sup>\*</sup> Plan Year 2018-2019 IEBP will use the Calendar Year 2018 Federal Government Maximum Out of Pocket Regulations. If you are age 55 or older by the end of the year you can contribute additional \$1,000 to your H.S.A. If both husband and wife are age 55 or older, they must have two HSA accounts if they want to contribute the maximum.

100 Courthouse Square, A-101 Center, Texas 75935 936-598-3682



936-598-8163 Fax www.shelbycountychamber.com info@shelbycountychamber.com



June 12, 2018

City of Center Mayor David Chadwick P.O. Box 1744 Center, Texas 75935

Dear Mayor Chadwick and City Council Members:

As the East Texas Poultry Festival committee makes plans for the 42nd Annual Festival, the Shelby County Chamber of Commerce kindly asks for your assistance. As you are aware, there a number of events that require street closures: the Doo Dah Parade, the 5K Chicken Trot and the Broiler Show and Judging.

We seek your approval in obtaining the closure of the following streets for these events.

Doo Dah Parade: Wednesday, September 26<sup>th</sup> from 4:00pm until 5:00pm

Closure of Streets around the downtown square: Nacogdoches Street, Austin Street, San Augustine, and Shelbyville Street

# Fun Run and 5K Chicken Trot: Saturday, October 6th from 6:00am until 9:00am

The exact route has not yet been determined. I will be in touch as soon the route has been decided. We do know it will start on the downtown square this year in front of John C. Rogers Coffee Shop. Runners will run around the downtown square at the beginning and end of the race. Therefore the closure of Nacogodches Street, Austin Street, Shelbyville Street and San Augustine will be necessary.

Broiler Show and Judging, Saturday, October 6<sup>th</sup> from 6:00am until 6:00pm Closure of Shelbyville Street from San Augustine Street to Logansport Street. This enables display and viewing areas for the Broiler Show and judging, which is one of the highlights of the festival.

As always, it is a pleasure to work with the City of Center in promoting and improving our area. Thank you for your consideration. If you have questions, or concerns, please contact me.

Chadwick

President, Shelby County Chamber of Commerce

Enc: attachments

# AGREEMENT FOR THE TEMPORARY CLOSURE OF STATE RIGHT OF WAY

State of Texas and City of Center

"Exhibit A"

Description of the Event

The East Texas Poultry Festival was declared as the official poultry festival of the State of Texas by the Texas legislature on April 15, 1997.

The annual event will celebrate its 42nd anniversary on October 4, 5, & 6 2018.

The festival is held as a salute to the poultry industry in Shelby County, as well as a county event that encourages community pride. The event is preceded by a Chicken Cooking Contest, chicken fajita lunch, downtown parade and a Poultry Festival Queen's Court of high school juniors. Following educational and social activities a Queen is selected to reign over the festival and throughout the year and receives a scholarship.

The festival is held on the historic downtown square. The main tent features live entertainment from local artists during the three days. The Center Noon Lion's Club sponsors the carnival. There is an art exhibit, food booths, Arts & Crafts vendors, civic club exhibits, state agency exhibits, children's activities, school student exhibits and fundraisers. Churches participate as food vendors as well as a scholarship group.

On Saturday approximately 100 4-H and FFA students will participate in the Broiler Show judging. The broilers judged are those grown by the student for the previous six weeks. Fifty are selected for the Broiler Show Auction which concludes the festival.

# AGREEMENT FOR THE TEMPORARY CLOSURE OF STATE RIGHT OF WAY

State of Texas and City of Center

#### "Exhibit C"

The description of the Event, as described more fully in "Exhibit A" is the 42nd annual East Texas Poultry Festival held on the downtown Center square in Shelby County as a salute to the poultry industry including a carnival, local food vendors, arts and crafts, children's activities, art exhibit, informational exhibits, displays, creative arts exhibits, live entertainment by local performers and a 4-H and FFA Broiler Show.

The proposed time for the temporary closure is from 6:00 a.m. until 6:00 p.m. on Saturday, October 6.

Approximately 15,000 people attend the festival and the festival has experienced a growth in attendance each year.

The equipment involved being placed on the roadway are vinyl tents for the Broiler Show display.

#### RESOLUTION NO. 2018-09

A RESOLUTION OF THE CITY COUNCIL OF THE CITY OF CENTER, TEXAS, AUTHORIZING MAYOR TO EXECUTE AGREEMENT WITH TXDOT FOR THE CLOSURE OF A PORTION OF SHELBYVILLE STREET ON SATURDAY, OCTOBER 8, 2016 FOR THE EAST TEXAS POULTRY FESTIVAL.

WHEREAS, the East Texas Poultry Festival was declared as the official poultry festival of the State of Texas by the Texas legislature on April 15, 1997 and this year's annual event will celebrate its 42nd anniversary on October 4, 5 & 6, 2018; and

WHEREAS, the annual East Texas Poultry Festival held on the downtown Center square in Shelby County is a salute to the poultry industry containing a carnival, local food vendors, arts and crafts, children's activities, art show, exhibits, displays, creative arts exhibits, live entertainment by local performers and a 4-H and FFA Broiler Show; and

WHEREAS, approximately 13,000 people attended the 1999 festival and the festival has experienced a 1% to 2% growth in attendance each year; and

WHEREAS, due to past renovations of the historic courthouse, a lot of area previously utilized by the Festival is no longer available thus certain activites had to be moved off the square to areas on the perimeter; and

WHEREAS, one such relocation is the poultry exhibit and judging, which will be located in the alley running from Shelbyville Street to Porter Street on the West side of Farmers State Bank with the poultry exhibit and judging taking place on Saturday, October 6, 2018; and

WHEREAS, first and foremost there is a great concern about the safety of the pedestrians walking from the inner square to the poultry exhibit area, and secondly a need for additional space for such events as children's games.

NOW, THEREFORE, BE IT RESOLVED BY THE CITY COUNCIL OF THE CITY OF CENTER, TEXAS:

That the Mayor is authorized to execute an agreement with the Texas Department of Transportation for the temporary closing of the portion of Shelbyville Street that is adjacent to the North side of the Center Square on Saturday, October 6, 2018 for the reasons so stated above in the preamble of this resolution.

PASSED AND APPROVED this 25th day of June 2018.

	David Chadwick, Mayor	<del> </del>
ATTEST:		
Barbara Boyd, City Secretary		



# SHELBY COUNTY APPRAISAL DISTRICT

Robert N. Pigg, Chief Appraiser

June 12, 2018



David Chadwick Mayor, City of Center P.O. Box 1744 Center, Texas 75935

Dear Mayor Chadwick:

Per Sec. 6.06(a) of The Property Tax Code, enclosed are copies of the appraisal district's proposed budget, proposed salary and benefits and the taxing entity's allocation of the budget for the year 2019.

The board of directors will hold a public hearing to consider the proposed budget. This hearing is scheduled for July 10, 2018 at 5:30 pm at the Shelby County Appraisal District office.

Please let me know if you have any questions.

Sincerely,

Angie Wright Office Manager

**Enclosures** 

724 Shelbyville Street, Center, Texas 75935 Phone: (936) 598-6171 Fax: (936) 598-7096

## SHELBY COUNTY APPRAISAL DISTRICT 2019 Proposed BUDGET

		2019	
	2018	Proposed	
· .	BUDGET	BUDGET	Difference
PERSONNEL EXPENSES			
5010 · SALARIES & WAGES	346,710	356,870	10,160
5030 · TAXES - PAYROLL	27,625	28,550	925
5040 · GROUP INS. (EMPLOYEES)	74,000	74,000	0
5050 · WORKERS COMPENSATION	3,000	3,000	0
5060 · RETIREMENT - EMPLOYER	13,868	14,275	406
5070 · APPRAISAL REVIEW BOARD EXPENSE	3,000	3,000	0
SUPPLIES & POSTAGE		· ·	
6000 · SUPPLIES	17,000	17,000	0
6030 · POSTAGE	12,000	12,000	0
OTHER OFFICE EXPENSES			
7010 · TELEPHONE	4,000	4,000	0
7020 · UTILITIES	5,300	5,300	0
7030 · RENT-STORAGE BLDG	480	480	0
7035 · BLDG & GROUNDS-REPAIR & MAINT	5,500	6,700	1,200
7040 · EQUIPMENT MAINT. & REPAIRS	2,000	2,000	0
7060 · CAR ALLOWANCE	27,000	27,000	0
7070 · INSURANCE BONDS ETC.	3,100	3,100	0
7080 · TRAVEL & EDUCATION	4,000	3,500	(500)
7090 · PUBLIC INFORMATION	2,500	3,000	500
7110 · MAPPING	4,500	4,500	0
7120 · DUES & MEMBERSHIPS	2,000	2,000	0
7140 · AUDITS & ACCOUNTING	3,400	3,400	0
7151 · COMPUTER SERVICES - TA	52,666	54,683	2,017
7160 · BOARD OF DIRECTOR'S EXPENSE	100	100	0
7180 · LEGAL EXPENSES	3,000	3,000	0
7200 · INDUSTRIAL & MINERAL APPRAISAL	59,300	62,300	3,000
7220 · LEASED EQUIPMENT	5,700	5,700	0
7240 · CAPITAL OUTLAY	2,000	1,000	(1,000)
SUBTOTAL	683,749	700,458	16,708
		······································	

## Taxing Entity Allocation of Shelby County Appraisal District 2019 Proposed Budget

Entity		<b>2017</b> Levy	Percent of Total Levy	Portion of Proposed 2019 Budget	P	Entity's roposed 2019 Quarterly Payment
Center ISD		\$ 7,001,199.87	26.780620%	187,586.99	\$	46,896.75
City of Center		\$ 1,601,836.20	6.127259%	42,918.88	\$	10,729.72
City of Joaquin		\$ 81,123.80	0.310310%	2,173.59	\$	543.40
City of Tenaha		\$ 49,907.56	0.190904%	1,337.20	\$	3 <b>3</b> 4.30
City of Timpson		\$ 111,499.08	0.426500%	2,987.46	\$	746.86
Excelsior ISD		\$ 491,017.63	1.878215%	13,156.11	\$	3,289.03
Joaquin ISD		\$ 2,328,445.35	8.906646%	62,387.32	\$	15,596.83
San Augustine ISD		\$ 101,669.81	0.388902%	2,724.10	\$	681.02
Shelby County		\$ 8,768,620.01	33.541262%	234,942.45	\$	58,735.61
Shelbyville ISD		\$ 2,643,197.14	10.110618%	70,820.63	\$	17,705.16
Tenaha ISD		\$ 1,129,410.74	4.320162%	30,260.92	\$	7,565.23
Timpson ISD		\$ 1,834,857.94	7.018602%	49,162.36	\$	12,290.59
	Total	\$ 26,142,785.13	100.000000%	700,458.00	\$_	175,114.50

2019 Proposed SALARY & BENEFITS

Position	Salary	Retirement	Group Benefits	Total
Data Entry	44,930	1,797	9,250	55,977
Appraiser IV	38,330	1,533	9,250	49,113
Clerk I	25,130	1,005	9,250	35,385
Appraiser IV	40,950	1,638	9,250	51,838
Chief Appraiser	74,730	2,989	9,250	86,969
Mapping Technician	37,870	1,515	9,250	48,635
Appraiser IV	44,930	1,797	9,250	55,977
Appraiser IV/Office Manager	50,000	2,000	9,250	61,250
TOTAL	356,870	14,275	74,000	445,145

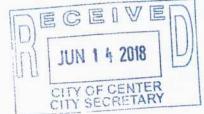
# ITEMS OF INTEREST

- 1. Thank You from Shelby County Chamber
- 2. Moody's Investors Service Annual Comments.

100 Courthouse Square, A-101 Center, Texas 75935 936-598-3682



936-598-8163 Fax www.shelbycountychamber.com info@shelbycountychamber.com



June 11, 2018

City of Center Chad Nehring P.O. Box 1744 Center, Texas 75935

Dear Chad,

Thank you to the City of Center for being the Award Sponsor for this year's Grill Fest. Also, thank you for your assistance in making sure the event was a success. Mr. Lathan helped with the Presentation of the Awards on behalf of the City. He did a great job!

We hope you will be a Sponsor next year. The Civic Center has been booked for April. If you have any suggestions to help make the event bigger and better, please let us know.

Thank you for the continued support and community involvement.

Sincerely,

**Grill Fest Committee** 



#### **ISSUER COMMENT**

14 June 2018

#### RATING

General Obligation (or GO Related) 1

AZ

No Outlook

#### Contacts

Catherine E Nicolosi +1.214.979.6861 Associate Lead Analyst

catherine.nicolosi@moodys.com

Gera M. McGuire +1.214.979.5850 VP-Sr Credit Officer/Manager gera.mcguire@moodys.com

#### **CLIENT SERVICES**

Americas 1-212-553-1653
Asia Pacific 852-3551-3077
Japan 81-3-5408-4100

EMEA 44-20-7772-5454

# City of Center, TX

Annual Comment on Center

#### **Issuer Profile**

The City of Center is located in Shelby County in eastern Texas near the Louisiana state line, approximately 155 miles northeast of Houston. Shelby County has a population of 25,705 and a low population density of 32 people per square mile. The county's median family income is \$45,184 (4th quartile) and the March 2018 unemployment rate was 4.7% (3rd quartile) <sup>2</sup>. The largest industry sectors that drive the local economy are manufacturing, local government, and farm employment.

#### **Credit Overview**

The credit position for Center is sound, and its A2 rating is below the US cities median of Aa3. Key credit factors include a healthy financial position, a mid-ranged pension liability, a sizable debt burden, a narrow tax base, but an exceptionally weak wealth and income profile.

**Finances:** Center has a very solid financial position, which is a notable strength relative to the A2 rating assigned. The city's cash balance as a percent of operating revenues (25.2%) is under the US median, and this metric increased materially from 2013 to 2017. In addition, fund balance as a percent of operating revenues (28.7%) is slightly lower than the US median.

**Debt and Pensions:** The debt and pension liabilities of the city are somewhat elevated overall and are consistent with the A2 rating assigned. Center's Moody's-adjusted net pension liability to operating revenues (1.6x) is on par with the US median, and increased from 2013 to 2017. Moreover, net direct debt to full value (2.6%) is materially above the US median.

**Economy and Tax Base:** Center has a weak economy and tax base, which are relatively weak with respect to city's A2 rating. Full value per capita (\$51,804) is below the US median, and this metric grew markedly between 2013 and 2017. Furthermore, total full value (\$281 million) is much weaker than the US median. Lastly, median family income equals a mere 48.7% of the US level.

Management and Governance: Texas cities have an Institutional Framework score <sup>3</sup> of Aa, which is high compared to the nation. Institutional Framework scores measure a sector's legal ability to increase revenues and decrease expenditures. Property taxes, one of the sector's major revenue sources are subject to a cap, which cannot be overriden. However, the cap of \$25 per \$1,000 of assessed values with no more than \$15 allocated for debt,still allows for significant revenue-raising ability. Unpredictable revenue fluctuations tend to be minor, or under 5% annually. Across the sector, fixed and mandated costs are generally greater than 25% of expenditures. Texas is a Right to Work state, providing significant

expenditure-cutting ability. Unpredictable expenditure fluctuations tend to be minor, under 5% annually.

#### Sector Trends - Texas Cities

Texas cities benefit from strong migration trends, fueling demand for housing, goods and services. Cities enjoy large investments by companies that are expanding or relocating to the state. Assessed valuations have increased by a robust average of 5% annually in the past five years. Sales tax gains, similarly, have averaged more than 4% annually. Disposable income with no state income tax, and retail demand are expected to drive sales tax collections. The impact of the energy downturn has been uneven across the state. Healthy revenue trends with ample taxing margins and favorable reserves will allow most cities to maintain solid performance over the near to medium-term.

EXHIBIT 1 **Key Indicators** 4 5 Center

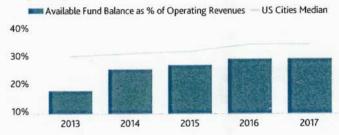
	2013	2014	2015	2016	2017	US Median (	redit Trend
Economy / Tax Base							
Total Full Value	\$241M	\$255M	\$263M	\$283M	\$280M	\$1,867M	Improved
Full Value Per Capita	\$46,057	\$48,673	\$50,099	\$52,328	\$51,804	\$89,200	Improved
Median Family Income (% of US Median)	62%	56%	65%	49%	49%	113%	Weakened
Finances							
Available Fund Balance as % of Operating Revenues	17.2%	24.9%	26.5%	28.6%	28.7%	33.9%	Improved
Net Cash Balance as % of Operating Revenues	11.6%	19.5%	24.5%	28.2%	25.2%	36.9%	Improved
Debt / Pensions							
Net Direct Debt / Full Value	3.4%	3.4%	2.8%	2.7%	2.6%	1.1%	Improved
Net Direct Debt / Operating Revenues	1.32x	1.39x	1.18x	1.46x	1.22x	0.88x	Stable
Moody's-adjusted Net Pension Liability (3-yr average) to Full Value	2.5%	2.6%	3.0%	3.1%	3.4%	1.8%	Weakened
Moody's-adjusted Net Pension Liability (3-yr average) to Operating Revenues	0.96x	1.07x	1.29x	1.65x	1.61x	1.51x	Weakened
	2013	2014	2015	2016	2017	US Median	
Debt and Financial Data							
Population	5,246	5,239	5,262	5,421	5,421	N/A	
Available Fund Balance (\$000s)	\$1,071	\$1,551	\$1,633	\$1,526	\$1,705	\$7,419	
Net Cash Balance (\$000s)	\$717	\$1,214	\$1,515	\$1,504	\$1,492	\$8,404	
Operating Revenues (\$000s)	\$6,210	\$6,220	\$6,171	\$5,327	\$5,933	\$21,930	
Net Direct Debt (\$000s)	\$8,202	\$8,631	\$7,276	\$7,784	\$7,236	\$18,580	
Moody's Adjusted Net Pension Liability (3-yr average) (\$000s)	\$5,992	\$6,660	\$7,952	\$8,765	\$9,545	\$32,507	

Source: Moody's Investors Service

This publication does not announce a credit rating action. For any credit ratings referenced in this publication, please see the ratings tab on the issuer/entity page on www.moodys.com for the most updated credit rating action information and rating history

EXHIBIT 2

Available fund balance as a percent of operating revenues increased from 2013 to 2017



Source: Issuer financial statements; Moody's Investors Service

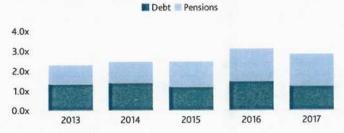
EXHIBIT 3
Full value of the property tax base increased from 2013 to 2017



Source: Issuer financial statements; Government data sources; Offering statements; Moody's Investors Service

EXHIBIT 4

Moody's-adjusted net pension liability to operating revenues increased from 2013 to 2017



Source: Issuer financial statements; Government data sources; Offering statements; Moody's Investors Service

#### **Endnotes**

- 1 The rating referenced in this report is the issuer's General Obligation (GO) rating or its highest public rating that is GO-related. A GO bond is generally backed by the full faith and credit pledge and total taxing power of the issuer. GO-related securities include general obligation limited tax, annual appropriation, lease revenue, non-ad valorem, and moral obligation debt. The referenced ratings reflect the government's underlying credit quality without regard to state guarantees, enhancement programs or bond insurance.
- 2 The demographic data presented, including population, population density, per capita personal income and unemployment rate are derived from the most recently available US government databases. Population, population density and per capita personal income come from the American Community Survey while the unemployment rate comes from the Bureau of Labor Statistics.
  - The largest industry sectors are derived from the Bureau of Economic Analysis. Moody's allocated the per capita personal income data and unemployment data for all counties in the US census into quartiles. The quartiles are ordered from strongest-to-weakest from a credit perspective: the highest per capita personal income quartile is first quartile, and the lowest unemployment rate is first quartile.
- 3 The institutional framework score assesses a municipality's legal ability to match revenues with expenditures based on its constitutionally and legislatively conferred powers and responsibilities. See <u>US Local Government General Obligation Debt (December 2016)</u> methodology report for more details.
- 4 For definitions of the metrics in the Key Indicators Table, <u>US Local Government General Obligation Methodology and Scorecard User Guide (July 2014)</u>. Metrics represented as N/A indicate the data were not available at the time of publication.
- 5 The medians come from our most recently published local government medians report, <u>Medians Property values key to stability, but pension burdens remain a challenge (March 2018)</u> which is available on Moodys.com. The medians presented here are based on the key metrics outlined in Moody's GO methodology and the associated scorecard.

© 2018 Moody's Corporation, Moody's Investors Service, Inc., Moody's Analytics, Inc. and/or their licensors and affiliates (collectively, "MOODY'S"). All rights reserved.

CREDIT RATINGS ISSUED BY MOODY'S INVESTORS SERVICE, INC. AND ITS RATINGS AFFILIATES ("MIS") ARE MOODY'S CURRENT OPINIONS OF THE RELATIVE FUTURE CREDIT RISK OF ENTITIES, CREDIT COMMITMENTS, OR DEBT-LIKE SECURITIES, AND MOODY'S PUBLICATIONS MAY INCLUDE MOODY'S CURRENT OPINIONS OF THE RELATIVE FUTURE CREDIT RISK OF ENTITIES, CREDIT COMMITMENTS, OR DEBT OR DEBT-LIKE SECURITIES MOODY'S DEFINES CREDIT RISK AS THE RISK THAT AN ENTITY MAY NOT MEET ITS CONTRACTUAL, FINANCIAL OBLIGATIONS AS THEY COME DUE AND ANY ESTIMATED FINANCIAL LOSS IN THE EVENT OF DEFAULT. CREDIT RATINGS DO NOT ADDRESS ANY OTHER RISK, INCLUDING BUT NOT LIMITED TO: LIQUIDITY RISK, MARKET VALUE RISK, OR PRICE VOLATILITY. CREDIT RATINGS AND MOODY'S OPINIONS INCLUDED IN MOODY'S PUBLICATIONS ARE NOT STATEMENTS OF CURRENT OR HISTORICAL FACT. MOODY'S PUBLICATIONS MAY ALSO INCLUDE QUANTITATIVE MODEL-BASED ESTIMATES OF CREDIT RISK AND RELATED OPINIONS OR COMMENTARY PUBLICATIONS DY'S ANALYTICS, INC. CREDIT RATINGS AND MOODY'S PUBLICATIONS AND MOODY'S PUBLICATIONS ON TO PROVIDE INVESTMENT OR FINANCIAL ADVICE, AND CREDIT RATINGS AND MOODY'S PUBLICATIONS ARE NOT AND DO NOT PROVIDE RECOMMENDATIONS TO PURCHASE, SELL, OR HOLD PARTICULAR SECURITIES. NEITHER CREDIT RATINGS AND MOODY'S PUBLICATIONS COMMENT ON THE SUITABILITY OF AN INVESTMENT FOR ANY PARTICULAR INVESTOR. MOODY'S ISSUES ITS CREDIT RATINGS AND PUBLICATIONS WITH THE EXPECTATION AND UNDERSTANDING THAT EACH INVESTOR WILL, WITH DUE CARE, MAKE ITS OWN STUDY AND EVALUATION OF EACH SECURITY THAT IS UNDER CONSIDERATION FOR PURCHASE, HOLDING, OR SALE.

MOODY'S CREDIT RATINGS AND MOODY'S PUBLICATIONS ARE NOT INTENDED FOR USE BY RETAIL INVESTORS AND IT WOULD BE RECKLESS AND INAPPROPRIATE FOR RETAIL INVESTORS TO USE MOODY'S CREDIT RATINGS OR MOODY'S PUBLICATIONS WHEN MAKING AN INVESTMENT DECISION. IF IN DOUBT YOU SHOULD CONTACT YOUR FINANCIAL OR OTHER PROFESSIONAL ADVISER. ALL INFORMATION CONTAINED HEREIN IS PROTECTED BY LAW, INCLUDING BUT NOT LIMITED TO, COPYRIGHT LAW, AND NONE OF SUCH INFORMATION MAY BE COPIED OR OTHERWISE REPRODUCED, REPACKAGED, FURTHER TRANSMITTED, TRANSFERRED, DISSEMINATED, REDISTRIBUTED OR RESOLD, OR STORED FOR SUBSEQUENT USE FOR ANY SUCH PURPOSE, IN WHOLE OR IN PART, IN ANY FORM OR MANNER OR BY ANY MEANS WHATSOEVER, BY ANY PERSON WITHOUT MOODY'S PRIOR WRITTEN CONSENT.

CREDIT RATINGS AND MOODY'S PUBLICATIONS ARE NOT INTENDED FOR USE BY ANY PERSON AS A BENCHMARK AS THAT TERM IS DEFINED FOR REGULATORY PURPOSES AND MUST NOT BE USED IN ANY WAY THAT COULD RESULT IN THEM BEING CONSIDERED A BENCHMARK.

All information contained herein is obtained by MOODY'S from sources believed by it to be accurate and reliable. Because of the possibility of human or mechanical error as well as other factors, however, all information contained herein is provided "AS IS" without warranty of any kind. MOODY'S adopts all necessary measures so that the information it uses in assigning a credit rating is of sufficient quality and from sources MOODY'S considers to be reliable including, when appropriate, independent third-party sources. However, MOODY'S is not an auditor and cannot in every instance independently verify or validate information received in the rating process or in preparing the Moody's publications.

To the extent permitted by law, MOODY'S and its directors, officers, employees, agents, representatives, licensors and suppliers disclaim liability to any person or entity for any indirect, special, consequential, or incidental losses or damages whatsoever arising from or in connection with the information contained herein or the use of or inability to use any such information, even if MOODY'S or any of its directors, officers, employees, agents, representatives, licensors or suppliers is advised in advance of the possibility of such losses or damages, including but not limited to: (a) any loss of present or prospective profits or (b) any loss or damage arising where the relevant financial instrument is not the subject of a particular credit rating assigned by MOODY'S.

To the extent permitted by law, MOODY'S and its directors, officers, employees, agents, representatives, licensors and suppliers disclaim liability for any direct or compensatory losses or damages caused to any person or entity, including but not limited to by any negligence (but excluding fraud, willful misconduct or any other type of liability that, for the avoidance of doubt, by law cannot be excluded) on the part of, or any contingency within or beyond the control of, MOODY'S or any of its directors, officers, employees, agents, representatives, licensors or suppliers, arising from or in connection with the information contained herein or the use of or inability to use any such information.

NO WARRANTY, EXPRESS OR IMPLIED, AS TO THE ACCURACY, TIMELINESS, COMPLETENESS, MERCHANTABILITY OR FITNESS FOR ANY PARTICULAR PURPOSE OF ANY SUCH RATING OR OTHER OPINION OR INFORMATION IS CIVEN OR MADE BY MOODY'S IN ANY FORM OR MANNER WHATSOEVER.

Moody's Investors Service, Inc., a wholly-owned credit rating agency subsidiary of Moody's Corporation ("MCO"), hereby discloses that most issuers of debt securities (including corporate and municipal bonds, debentures, notes and commercial paper) and preferred stock rated by Moody's Investors Service, Inc. have, prior to assignment of any rating, agreed to pay to Moody's Investors Service, Inc. for appraisal and rating services rendered by it fees ranging from \$1,500 to approximately \$2,500,000. MCO and MIS also maintain policies and procedures to address the independence of MIS's ratings and rating processes. Information regarding certain affiliations that may exist between directors of MCO and rated entities, and between entities who hold ratings from MIS and have also publicly reported to the SEC an ownership interest in MCO of more than 5%, is posted annually at <a href="https://www.moodys.com">www.moodys.com</a> under the heading "Investor Relations — Corporate Governance — Director and Shareholder Affiliation Policy."

Additional terms for Australia only. Any publication into Australia of this document is pursuant to the Australian Financial Services License of MOODY'S affiliate, Moody's Investors Service Pty Limited ABN 61 003 399 657AFSL 336969 and/or Moody's Analytics Australia Pty Ltd ABN 94 105 136 972 AFSL 383569 (as applicable). This document is intended to be provided only to "wholesale clients" within the meaning of section 761C of the Corporations Act 2001. By continuing to access this document from within Australia, you represent to MOODY'S that you are, or are accessing the document as a representative of, a "wholesale client" and that neither you nor the entity you represent will directly or indirectly disseminate this document or its contents to "retail clients" within the meaning of section 761G of the Corporations Act 2001. MOODY'S credit rating is an opinion as to the creditworthiness of a debt obligation of the issuer, not on the equity securities of the issuer or any form of security that is available to retail investors. It would be reckless and inappropriate for retail investors to use MOODY'S credit ratings or publications when making an investment decision. If in doubt you should contact your financial or other professional adviser.

Additional terms for Japan only: Moody's Japan K.K. ("MJKK") is a wholly-owned credit rating agency subsidiary of Moody's Group Japan G.K., which is wholly-owned by Moody's Overseas Holdings Inc., a wholly-owned subsidiary of MCO. Moody's SF Japan K.K. ("MSFJ") is a wholly-owned credit rating agency subsidiary of MJKK. MSFJ is not a Nationally Recognized Statistical Rating Organization ("NRSRO"). Therefore, credit ratings assigned by MSFJ are Non-NRSRO Credit Ratings. Non-NRSRO Credit Ratings are assigned by an entity that is not a NRSRO and, consequently, the rated obligation will not qualify for certain types of treatment under U.S. laws. MJKK and MSFJ are credit rating agencies registered with the Japan Financial Services Agency and their registration numbers are FSA Commissioner (Ratings) No. 2 and 3 respectively.

MJKK or MSFJ (as applicable) hereby disclose that most issuers of debt securities (including corporate and municipal bonds, debentures, notes and commercial paper) and preferred stock rated by MJKK or MSFJ (as applicable) have, prior to assignment of any rating, agreed to pay to MJKK or MSFJ (as applicable) for appraisal and rating services rendered by it fees ranging from JPY200,000 to approximately JPY350,000,000.

MJKK and MSFJ also maintain policies and procedures to address Japanese regulatory requirements.

REPORT NUMBER

1126561

#### **CLIENT SERVICES**

 Americas
 1-212-553-1653

 Asia Pacific
 852-3551-3077

 Japan
 81-3-5408-4100

 EMEA
 44-20-7772-5454

